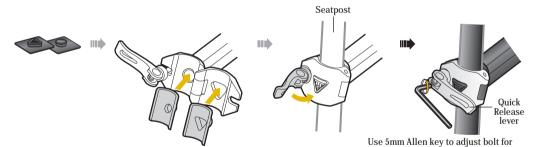


INSTALL MTX BEAMRACK ON SEATPOST



correct tension adjustment of quick release lever. Heavier loads may require more bolt tension to prevent rack from twisting on seatpost.

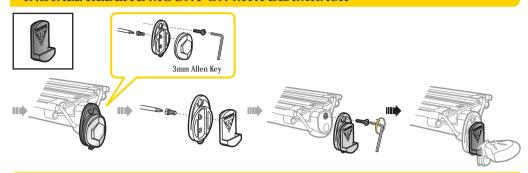
ECOMMENDED RUBBER PAD COMBINATIONS

RECOMMENDED RUBBER PAD COMBINATIONS	
	for seatpost O/D Ø31.8 \sim Ø30.6 mm
	for seatpost O/D Ø28.6 mm
	for seatpost O/D Ø27.2 mm below





INSTALL REDLITE MOUNT ON MTX BEAMRACK

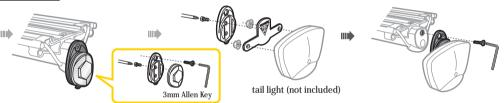


INSTALL TAIL LIGHT MOUNT ON MTX BEAMRACK





Tail Light Mount is used for mounting rear lights with 80mm (center to center) mounting holes on the Topeak Tubular Rack or MTX BeamRack.



OPTIONAL ACCESSORIES

(sold separately)

MTX Dual Side Frame MTX DeFender

RedLite Mount



RedLite UFO



















Art no. TC9615

Art no. TC1013

Art no. TC1016

Art no. TMS004

WARNING NOTES

- 1. Always use Dual Side Frame when using Trunk Bag with side panniers.
- 2. Never exceed maximum loading capacity of 20lbs (9kgs) when using MTX BeamRack and 15lbs (7kgs) when using MTX BeamRack EX.
- 3. Do not attempt to use MTX BeamRack as a passenger seat.
- 4. MTX BeamRack is not suitable or intended to be used with carbon fiber seatposts.

LIMITED WARRANTY

2-year Warranty: All mechanical components against manufacturer defects only. Warranty Claim Requirements

Art no. TMS017

To obtain warranty service, you must have your original sales receipt. Items returned without a sales receipt will assume that the warranty begins on the date of manufacture. All warranties will be void if the product is damaged due to user abuse, system alteration, modification, or used in any way not intended as described in this operating manual.

* The specifications and design are subject to change without notice.

Topeak products are available only from professional bicycle shops. Please contact your nearest Topeak authorized bicycle dealer for any questions. For customers in the USA, call: 1-800-250-3068, Website: www.topeak.com

Copyright @ Topeak, Inc. Printed in Taiwan / 2006